

## **FEATURES**





Stainless steel legs with adjustable feet

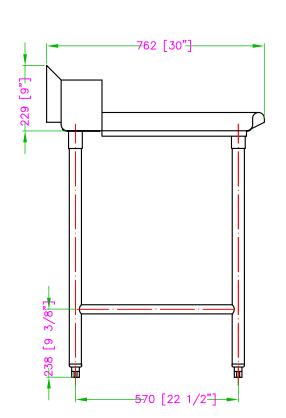


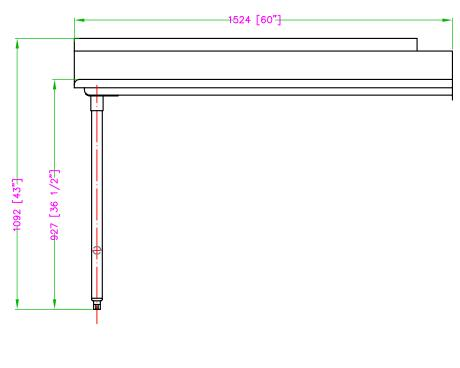
Dimensions: 60" x 30" x 36.5"




Welded reinforcement bar









NSF