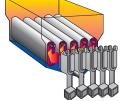
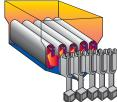


Model Number IFS-75



Tube fired burners have a large heat transfer area.



Large cool zone captures and hold particles out of the fry zone.



Robotic welding is precise, virtually eliminating leaks.





- TUBE FIRED BURNERS High efficiency cast iron burners have a large heat transfer area.
- Tubes are constructed of heavy gauge metal with a built-in deflector system.
 - 175,000 BTU (51 KW) total output.
 - Millivolt temperature control circuit.
 - Snap acting thermostat has a 200° F 400° F (93° C-204° C) temperature range.
 - Fast recovery to desired temperature.
 - Heats oil quickly producing a better tasting product with less oil absorption.
 - 100% safety shut-off.

LARGE COOL ZONE - Captures and holds particles below the tubes, out of the fry zone. - Reduces taste transfer.

STAINLESS STEEL FRYPOTS - Frying area is 18" x 18" (457 x 457 mm).

- Frypot tubes and sides are robotically welded stainless steel to virtually eliminate leaks.
- Fine mesh wire crumb is included.
- Recessed bottom facilitates draining, slants toward the drain.
- 1-1/4" (32 mm) full port drain valve empties frypot quickly and safely.
- Two large, nickel-plated fry baskets with vinyl coated, heat protection, handles are included.
- Basket hangers are stainless steel.

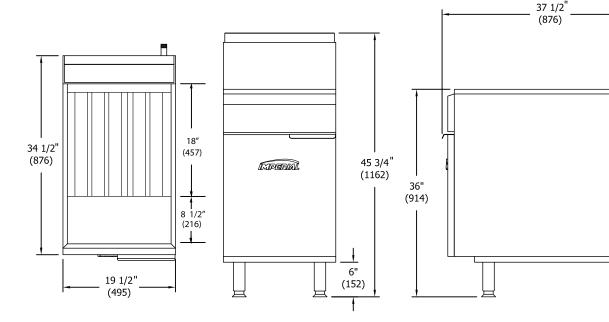
EXTERIOR FEATURES - Stainless steel front, door, sides, basket hanger and frypot.

- Welded and polished stainless steel seams.
- Full heat shield protects control panel.
- Full bottom chassis provide structural support.
- Plate mounted 6" (152 mm) heavy duty stainless steel legs or optional casters assures secure support.
- One year parts and labor warranty. Limited warranty on frypot, stainless steel frypot is five years pro-rated.









75 LB. TUBE FIRED FRYERS

		GAS OU	TPUT	NUMBER	SHIP \	NEIGHT
MODEL	OIL CAPACITY	BTU	(KW)	OF BURNERS	(KG)	LBS
IFS-75	75 lbs (41 L)	175,000	(51)	5	(122)	270
IFS-DS-75	N/A, drain station	N/A	N/A	N/A	(68)	150

Measurements in () are metric equivalents.

NOTES

- "DS" drain station with storage cabinet, no filter. Includes a 4" (102 mm) deep stainless steel drain pan

	FRYING		CRATED
MODEL	AREA	DIMENSIONS	DIMENSIONS
IFS-75	18" x 18" (457 x 457 mm)	19-1/2" w x 34-1/2" d x 45-3/4" h (495 x 876 x 1162 mm)	22" w x 37" d x 35" h (559 x 940 x 889 mm)
IFS-DS-75	N/A	19-1/2" w x 34-1/2" d x 44-1/4" h (495 x 876 x 1124 mm)	22" w x 37" d x 35" h (559 x 940 x 889 mm)

MANIFOLD PRE	MANIFOLD				
NATURAL GAS	PROPANE GAS	SIZE			
4.0" W.C.	11.0" W.C.	3/4"			
Specify elevation, if over 2,000 ft.					

CLEARANCE REQUIREMENTS

For use only on non-combustible floors. Legs or casters are required for non-combustible floors; or 2" (51 mm) overhang is required when curb mounted. Provide 0" clearance from non-combustible surfaces and 6" (152 mm) from combustible surfaces.

OPTIONS AND ACCESSORIES

- Fryer drain station with storage cabinet
- Manual timer
- Catering package for easy transporting
- Extra fry baskets with vinyl coated handles
- Gas shut off valve, 3/4" N.P.T.
- Quick disconnect and flexible gas hose, 3/4" N.P.T.
- 6" (152 mm) casters



1 1/2"

(38)



F-6 1/14 © 2014 Imperial Commercial Cooking Equipment Printed in the U.S.A. Imperial reserves the right to change specifications at any time without prior notice and without any obligation for past or future equipment purchases. Visit www.imperialrange.com for specification updates.