

Model #:

SIS#:

_ Location: _

Item #:

Quantity:

AIA#:

GLOBE FOOD EQUIPMENT COMPANY

Premium Heavy-Duty Manual **Frozen Meat Slicer**

Model 3600NF

Standard Features

Premium Construction

- 13" PreciseEdge[™] hardened steel alloy knife blade with maximum tip-edge-holding ability
- Stainless steel construction with superior corrosion resistance against acids found in fruit, meats and vegetables
- Best of the Best, EZ-Glide[™] slice system
- No-drip base with Marine edge -1/2" to 3/4" wide and indented areas with 3/16" deep radiused transition and 3/16" deep internal coved corners - redirects liquid to center of base away from controls and operator
- Precise slice-thickness adjustment, one-piece handle, gear driven and gasket-sealed
- Carriage angle: 45°, full gravity feed
- 2° angled drip groove on slicer table directs liquid flow to base
- 12" long chute with 3 lb. stainless steel end weight
- Powerful 1/2 HP, 7 amp continuous use motor
- High-performance gear knife drive
- Maintenance-free drive system
- No voltage release prevents inadvertent reactivation of slicer in the event of power or interlock interruption
- Permanently attached knife blade ring guard with removable cover and deflector
- Knife cover interlock prevents slicer from operating without the knife cover in place
- Knife sharpening system is removable and BPA Free (no-bisphenol-A), immersible, and dishmachine-safe for cleaning and sanitizing
- Touch pad start/stop controls, power indicator light
- Ergonomic low-profile design reduces operator fatigue
- Kick-stand for cleaning and sanitizing under slicer

Warranty

- 15-years on knife drive gears
- Two-years parts and one-year labor

Warranty valid in North America, contact factory regarding warranty in other countries

Factory options and accessories:

To select factory installed options and accessories see back

Approved by:		Date:				
2153 Dryden Rd., Dayton, OH 45439 937-	-299-5493 800-347-5423	3 Fax: 937-299-4147	www.globefoodequip.com			
	11-2015 Printed in U.S.A.	© Globe Food Equipment Company	Specifications are subject to change with	hout notice		

Precise - Powerful - Premium Construction. Gear-driven, hardened steel, alloy knife and corrosion resistant stainless steel construction.



Standard Features

Food Zone

- Large stainless steel radii, open space base design for cleaning and simple dismantling of components
- Knife sharpening system is removable and BPA Free (no-bisphenol-A), immersible, and dishmachine-safe for cleaning and sanitizing
- Moisture proof, easy-to-clean direct contact start/stop touchpad controls
- Sealed splash zones for added sanitation and protection of electronics



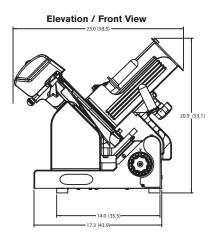
ω

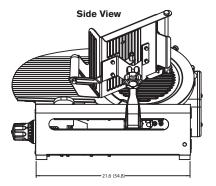


Cilobe

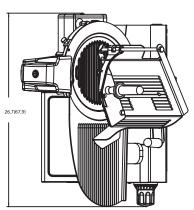


Cobe Premium Manual Frozen Meat Slicer

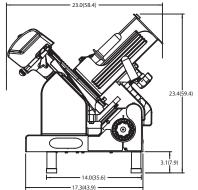




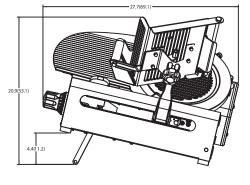
Plan / Top View



Elevation / Front View with 3" extension legs



Side View/Kickstand



Note: different chute options will change overall height

Drawings available through KCL. www.kclcad.com

SPECIFICATIONS											
Model	Motor	Volts	Amps	Drive Type	Slicing Volume per Day	Cheese Slicing	Blade Diameter	Max Slice	<u>Produ</u> D (Diameter)	<u>ct Cutting Cap</u> W (Width)	<u>bacity</u> H (Height)
3600NF	1/2 HP	115-60-1	7	Gear	All Day	0 100%	13 " (33.02 cm)	1-1/4 " (3.18 cm)	7.5 " (19.50 cm)	11.6 " (29.46 cm)	9" (22.86 cm)

Cord & Plug: Attached 7 foot flexible 3-wire cord with molded plug fits a grounded receptacle. NEMA 5-15 $\binom{11}{a}$

DIMENSIONS | SHIPPING INFORMATION

Reinforced carton for shipping. The weight and dimensions of this reinforced carton are included below and may vary from shipment to shipment. Shipped on a pallet. Freight class 77.5.

Model	Foot Print	Overall Dimensions	Net Weight	Shipping Dimensions	Shipping Weight
3600NF	21.6" W x 14" D	23" W x 26.7" D x 20.9" H	112 lbs.	25" W x 28" D x 28" H	132 lbs.
	(35.5 cm x 54.8 cm)	(67.9 cm x 58.5 cm x 53.1 cm)	(50.8 kg)	(71 cm x 63.5 cm x 71 cm)	(60 kg)

FACTORY INSTALLED OPTIONS:

QUICK-CLEAN[™] Proprietary non-stick nickel-based coating

(knife cover and slicer table)

Dual arm lift lever for easy cleaning

CORR Correctional package

LONGCHUTE 15" long food chute

OPTIONAL ACCESSORIES:

□ 1047 Stainless steel low food fence (12" L x 1%" H)

 I326 Stainless steel high food fence (12" L x 3" H)

 873-SET 3" extension legs (set of 4)

G99-BAS Stainless steel vegetable hopper (14" L x 7" D)

SC-LARGE Clear plastic slicer cover (recommended for preconstruction)

CB Additional cleaning brush